# Winter Caribou Hunting in Québec 2010-2011

┌ Recipient address ———		
Recipient address		

Read the news releases (in French: Actualités) on the website to follow the late-breaking news concerning the winter caribou hungting:

www.mrnf.gouv.qc.ca/en/wildlife-rules

### **TABLE OF CONTENT**

Barren-Ground caribou	1
Main rules	1
Hunters' obligations	1
Registration of bagged game	2
List of caribou registration stations	2
Ice fishing and hunting for small game	3
Radio-collars	3
Regulations on the territory of the Municipalité de Baie-James	3
Presence of Aboriginals	4
Services offered and practical advice	4
On the road and at certain places	4
Travel distances, signs and traveling through the forest	5
Hydroelectric facilities	5
Health care	6
Safety recommendations and precautions	6
Caribou meat	7
Environment	8
Department's offices and other contact	8
Outfitters	10
Map of caribou hunting zones	12
Map of Baie-James Municipality	
Reminder sheet	

Ministère des Ressources naturelles et de la Faune Dépôt légal - Bibliothèque et Archives nationales du Québec, 2010 Dépôt légal - Bibliothèque et Archives Canada, 2010 ISBN 978-2-550-60303-0 (pdf) ISBN 978-2-550-58968-6 (imprimé) ISBN 978-2-550-58970-9 (HTML) © Gouvernement du Québec

### Barren-Ground caribou: a world-class natural phenomenon

Prior to the end of the 1800s, the large caribou herds could be observed throughout north of Québec. The Aboriginal peoples, from the Labrador Sea to Hudson Bay, successfully hunted caribou for food. However, the caribou almost disappeared between 1890 and 1910 for reasons that are still unclear. As a result, food became scarce for several Aboriginal groups. Québec's caribou population remained extremely low for decades. Some biologists had even proposed catching and breeding a small number of caribou to ensure this species' survival. Today, two Barren-Groud caribou herds roam across north of Québec.

The Rivière-George herd has long been considered one of the world's biggest caribou herds. From a few dozen thousand caribou in 1958, the Rivière-George herdquickly reached close to 800,000 in 1993. The survey done by the Ministère des Ressources naturelles et de la Faune in collaboration with the wildlife managers of the Province of Newfoundland and Labrador in July 2001 revealed that this herd numbered approximately 385,000.

The Rivière-aux-Feuilles herd was officially identified in 1975 and numbered 269,000 in 1991. The results of the July 2001 survey indicate that the population of this herd stood at over 600,000 animals. This herd occupies the northernmost part of Québec and its range is currently distinct from that of the Rivière-George herd over the entire year. Exchanges between the two herds are rare and the two herds represent two separate populations. Recent analyses show that the Rivière-aux-Feuilles herd peaked recently and that recruitment is on the decline.

The migration of caribou in north of Québec is an extraordinary natural phenomenon that is spectacular to observe. Research work shows the extent of the migrations of caribou, which may travel more than 6000 km annually. The movements of the caribou take it from the tundra of the Ungava Peninsula and Torngats Mountains up to the fringes of the taiga of Baie-James and Labrador. The fall migration of the Rivière-aux-Feuilles herd is particularly important for winter hunting in Québec. While the migration route of caribou varies, there has been a greater presence of this herd in Zone 22 in winter over the last decade.

The abundance of the large herds and the immensity of the northern landscape offer an exceptional sport hunting experience that is internationally renowned. This wildlife resource is of capital importance for the Aboriginal peoples who hold the caribou in high esteem. The history of the considerable variations in its population testifies to the fragile ecological balance that reigns on the tundra. A high level of ethics is required when practicing sport hunting. There is no room for excesses or wasting, and the applicable regulations must be adhered to.

### Main rules

**IMPORTANT**: This general information publication does not replace the official texts of the statutes and regulations. Nor do the maps of the zones that it contains replace the regulatory caribou winter hunting zones.

Any change made during the year to the hunting regulatory information will give rise to a press release. These press releases may be accessed in the section Centre de presse at the following address: www.mrnf.gouv.qc.ca/faune (only in French).

### **Hunters' obligations**

- All hunters and individuals accompanying them must wear a fluorescent, orange-coloured safety vest and make sure that
  it is visible at all times when hunting.
- Every person who is hunting must have his licence with him and be prepared to present it immediately to a wildlife protection officer who asks to see it.
- To obtain a hunting licence, Québec residents must hold a valid hunter's certificate corresponding to the hunting weapon they intend to use. Except in the case of a request for an initiation licence, no licence can be issued without the certificate. This certificate must be presented when requesting a licence.
- o Transportation coupons form an integral part of the caribou hunting licence; when the coupons are detached from the licence, the licence is expired.
- As with all other game, it is strictly prohibited to persue, mutilate or kill deliberately a caribou using a vehicle (including a snowmobile), an aircraft or a motorized boat, or to fire at an animal from any motorized vehicle whatsoever, aircraft or trailer being pulled by a vehicle.
- o It is strictly prohibited to be in or on a motorized land vehicle, including a snowmobile, an aircraft, or a trailer being pulled by a vehicle while in the possession of a loaded firearm.
- At night, when a person is in or on a motorized land vehicle including a snowmobile, an aircraft, or a trailer being pulled by a vehicle all hunting loaded weapons, including bows, must be stored in a closed case, except when they are stored in the vehicle's trunk or the aircraft's cargo compartment.
- o It is prohibited to use a projector to detect the presence of an animal at night in a place frequented by big game. It is also prohibited to hunt big game with a projector.

- o Night is the period between half an hour after sunset up to half an hour before sunrise.
- During the period from one hour and thirty minutes after sunset to one hour and thirty minutes before sunrise, a person in the possession of a projector and a firearm, a crossbow or a bow, in an area frequented by big game is presumed to be hunting at night, in the absence of proof to the contrary.
- It is prohibited to fire at any animal (even a small game) on a public roadway in Sectors A and B of Zone 22 from November 15th to February 15th. Moreover, it is prohibited to fire towards or across such a roadway in these same caribou hunting sectors.
- Every hunter who kills a caribou must, as soon as the animal is dead, remove the transport tag from his licence and affix it to the animal. The tag must remain attached to the animal until it is stored.
- Caribou must be transported whole or in quarters until it has been registered. If you are traveling in a group with several
  catches, transport the caribou, in quarters, in the back of a pick-up truck or by trailer, and cover the quarters with a tarp if
  you do not have a suitable box. This will protect the venison and promote a positive image of hunting.
- In Zones 22 and 23, hunting with a bow or firearm is permitted, whereas hunting with a crossbow is prohibited for all hunting.

### Registration of bagged game

Registration of bagged game is mandatory and must take place within 48 hours of leaving the hunting area. There is a \$6 fee (taxes included) per bagged animal.

Caribou hunters who visit Zones 22 and 23 are asked to register their kills at the wildlife registration stations of the Nord-du-Québec and North Shore administrative regions, where services are planned according to the hunting zones and dates. These wildlife registration stations are all located in or near the hunting sectors in question or on the roads taken by hunters.

Since the 2004-2005 hunting season, the Ministère des Ressources naturelles et de la Faune has operated, in collaboration with various partners, an official registration station at the kilometre 381 rest stop on the road to Baie-James. This station is usually in operation 24 hours a day, 7 days a week, for the entire duration of the sport winter caribou hunting season in Zone 22. Caribou hunters from sectors A and B of Zone 22 are invited to register their kills there.

Moreover, still at kilometre 381, the Ministère des Ressources naturelles et de la Faune and the Société de développement de la Baie-James jointly operate an information stand on the practice of hunting and the characteristics of the territory. Hunters will be asked to register there when they enter and leave the hunting territories to ensure a better monitoring of activities and the safety of all users.

# List of caribou registration stations of Zones 16, 17, 22 and 23 in the winter of 2010-2011

Chibougamau	Station service Super sonic 990, 3 <sup>e</sup> Rue Chibougamau	418 748-2369	Every day 24 hours/24
Kuujjuaq	Bureau local Protection de la faune 851, Kaivivik circle, 2 <sup>e</sup> étage, bureau A Kuujjuaq	819 964-2791	Monday to Friday 8:30 am to 12 pm 13 pm to 16:30 pm
Lebel-sur-Quévillon	Services ménagers LYB 112, rue Principale Lebel-sur-Quévillon	819 755-3099 819 755-3599	Every day 8 am to 10 pm
Radisson	Distribution Radis-Nord 57, rue des Groseilliers Radisson	819 638-7255	Sunday to Wednesday 6:30 am to 9:30 pm Thursday to Saturday 6:30 am to 10 pm
Schefferville	Société Gestion Porlier 168, rue Montagnais Schefferville	418 585-3453	Every day 8 am to 11 pm
	N/A pour caribou hiver	N/A	N/A
Ministère des Ressources naturelles et de la Faune (in partnership)	Rest stop Kilometre 381 Road to Baie-James	819 638-3072	Every day 24 hours/24 From November 15 to February 17

We invite you to consult the list of big game registration centres in the Northern Québec region.

## Ice fishing and hunting for small game

### Ice fishing

Ice fishing in Zone 22 is only permitted on specially designated bodies of water. Consult the publication *Sport fishing in Québec,* - Exceptions to the fishing seasons in Zone 22 - North of 52<sup>nd</sup> or contact the region's Wildlife protection office to find out the list. North of the 52<sup>nd</sup> parallel, non-residents must use the services of an outfitter to practice sport fishing.

### **Hunting for small game**

You may want to hunt for small game during your stay. North of the 52<sup>nd</sup> parallel, non-residents must use the services of an outfitter to practice this sport hunting. For a list of the species that can be hunted, consult the publication *Sport hunting in Québec*. In Hunting Zones 22 and 23, the snaring of hares and the trapping of furbearing animals are activities reserved exclusively for Aboriginal people who are beneficiaries of the James Bay and Northern Québec Agreement and the Northeastern Québec Agreement.

### A gift that can turn out expensive

As is the case everywhere in Québec, under the Act respecting the conservation and development of wildlife, the sale and purchase of certain game and fish killed or caught while sport hunting or fishing is generally prohibited.

There are exceptions to the rule, however. To find out which species are concerned, ask a wildlife protection officer or see the publications « Sport fishing in Québec » and « Sport hunting in Québec ».

Similarly, Aboriginals who are beneficiaries under the James Bay and Northern Québec Agreement as well as the Northeastern Québec Agreement are prohibited from giving, selling or trading with non-beneficiaries game or fish obtained for food purposes. Just as they are prohibited from giving you game or fish as a gift, you are obliged to refuse any gift. Therefore, whether the game or fish is given, sold or traded the result is the same: the commission of an offence entailing stiff penalties.

### Radio-collars: invaluable indicators

Knowledge about caribou movements is made possible today through the use of radio-collars. Close to one hundred animals are currently fitted with these tracking devices, which generate satellite locations on a regular basis. This system notably allows biologists to study the behaviour of caribou in relation to their habitat and environmental conditions. Remote monitoring by satellite is henceforth the foundation for the protection of this resource and for the sound management of hunting.

A caribou with a radio-collar can represent an investment of several thousand dollars. We ask that you refrain from killing animals fitted with a collar. If you should kill one of these caribou, advise a biologist or a wildlife protection officer immediately and return the collar. Not only will it be put back to good use for a fraction of the cost of a new one, it will also provide invaluable biological information on the status of the herds.

### Regulations on the territory of the Municipalité de Baie-James

The municipal by-law that applies on the territory of the Municipalité de Baie-James comprises sectors A and B of Zone 22 and includes four provisions which hunters must take into account when practicing their activity.

This by-law stipulates the following:

Subject to the federal and provincial laws and regulations applicable to weapons on the territory of the Municipality, using or firing a firearm or a bow, is permitted, except at the following locations:

- in public places and in urban areas:
- o across and/or in the direction of a country road or road;
- o across and/or in the direction of a dam;
- o across and/or in the direction of a snowmobile trail of the Quebec Federation of snowmobile clubs (FCMQ);
- o within a 2 000-metre radius of airport facilities, hydroelectric dams, power stations, and transformer stations.

Moreover, the following constitutes a nuisance and is prohibited:

- eviscerating, leaving, placing or dumping animal viscera, carcasses or carcass parts on the pavement and/or within a 10-metre strip of the pavement of a country road and/or road;
- o eviscerating, leaving, placing or dumping animal viscera, carcasses or carcass parts on a federate snowmobile trail;
- o leaving, placing or dumping animal viscera, carcasses or carcass parts in the Hydro-Québec dump at LG-4;
- o keeping or storing in the open air one or more piles of carcass parts and/or animal viscera on private property or private property of a public nature.

In addition, it is forbidden to set up or use a camp within five metres (5 m) of the road surface of Transtaïga Road, or within five metres (5 m) of the surface of a parking area laid out for vehicles along Transtaïga Road.

It is also forbidden to bring a road vehicle to a standstill or to occupy the pavement, the shoulder, another part of the right-of-way or the roadside of a public road or to place a vehicle or obstacle there in such a way as to render the signs ineffective, to impede the circulation of road vehicles on said road, the carrying out of works or road maintenance, or to obstruct access to a property.

Any person who violates one of these provisions is guilty of an offence and is liable to a minimum fine in some cases of more than \$250 plus costs.

The Sûreté du Québec is responsible for enforcing these provisions.

### **Presence of Aboriginals**

### Hunting, fishing and trapping in Cree or Inuit country

In the Nord-du-Québec region, you are likely to occasionally encounter Aboriginal hunters and trappers whose traplines are located within or near caribou hunting zones. Avoid moving the traps set by Aboriginal people and respect their camps. Their presence is clearly indicated by red signs along the road.

### A specific regime

Hunters who travel to Zones 17, 22, 23 and 24 must, in addition, comply with the Act respecting hunting and fishing rights in the Baie-James and Nouveau-Québec territories. These territories are subdivided into three categories. To hunt on Category I and II lands, in addition to the required hunting licence, an authorization is necessary (right of access) from the Native authorities concerned (Cree, Inuit or Naskapi), and the conditions set by these authorities must be respected. In addition, in some sectors under Inuit jurisdiction, hunters must be accompanied by an Inuit guide. On Category I, II and III lands, hunting may be practiced only with a firearm or a bow.

### Services offered and practical advice

### On the road and at certain places

### **Baie-James**

The Municipalité de Baie-James welcomes hunters at the tourist information bureau located at Km 6 (road to Baie-James). The bureau is open 24 hours a day, 7 days a week. Among the services offered, mention may be made of information concerning the territory and registration of visitors. For greater safety, hunters entering the territory via Chibougamau and who take the North Road may also register by telephone at 819 739-4473.

Hunters in Sector A who do not rely on hotel services must see to their own accommodation. For the most comfort, a camper (trailer) is recommended. As in past years, the Société de développement de la Baie-James will set up parking spaces for hunters in Sector A of Zone 22.

As for parking, spaces are clearly identified on Transtaïga Road. For your safety, use only these areas, notably between kilometers 290 and 400 of Transtaïga Road due to the narrow road surface in this sector. Moreover, waste containers are strategically located, with signs indicating designated areas. Tourist information officers will be pleased to brief you on available services when you arrive in the municipality.

### **Road to Baie-James**

On this road, several services are available at the Kilometre 381 rest stop, including a visitor information centre for hunters of sectors A and B of Zone 22 as well as a registration centre of bagged game.

The following services are also available: limited accommodation, fuel (24 hours a day, 7 days a week), restaurant (5:30 am to 9 pm, every day) and basic emergency maintenance (boosting, changing flat tires, antifreeze, etc.).

For more information or to make reservations for a room, contact the site manager at 819 638-8502.

### At Radisson

While traveling to Baie-James, take the opportunity to visit Radisson, which is at the heart of the La Grande hydroelectric development. The following services are offered on-site: tours of the Robert-Bourassa hydroelectric power facility, fuel, accommodation, restaurant, grocery store, hunting and fishing gear, towing and car repairs, car and snowmobile rentals, etc.

### Transtaïga Road

- o Tourisme Nouchimi (at Kilometre 286)
  - Fuel: open from 8 am to 8 pm;
  - Cafeteria: open from 8 am to 8 pm.
- o Pourvoirie Mirage (at Kilometre 358)

This location offers the services of a cafeteria (from 6 am to 8 pm), of fuel (from 6 am to 9 pm), of snowmobile rentals, guide, accommodation in chalet or in room as well as an air service.

### Road 389 (between Baie-Comeau and Fermont)

If you are travelling to Fermont on Road 389, the following services are available at Manic 5 (220 km from Baie-Comeau) and at the Relais Gabriel rest stop (320 km from Baie-Comeau): fuel, restaurant and accommodation. At Fermont, you will find all of the foregoing services, as well as a car and snowmobile rental service and a car repair service.

### Travel distances, signs and traveling through the forest

The Transtaïga road goes through Sectors A and B of Zone 22. Hunters may choose between two possible itineraries: they can go via Abitibi (117) or via Chibougamau (167).

### Travel distances (all distances are approximate)

Via Abitibi		Via Chibougamau	
Montréal – Val-d'Or	531 km	Québec – Chibougamau	515 km
Val-d'Or – Amos	72 km	Chibougamau – Némiscau	322 km
Amos – Matagami	179 km	Némiscau – Relais routier 381 (rest stop)	222 km
Matagami – Relais routier 381 (rest stop)	381 km	Relais routier 381 (rest stop) – Transtaïga turnoff	163 km
Relais routier 381 (rest stop) – Transtaïga turnoff	163 km		
Transtaïga turnoff– Radisson	76 km		
Transtaïga turnoff– rivière La Grande (Polaris bridge)	358 km		
Rivière La Grande (Polaris bridge) – Brisay	242 km		
New York – Montréal	604 km		
Détroit – Amos	1 074 km		

### Signs

Hunters are asked to pay heed to and comply with the signs delineating hunting sectors. Green signs indicate the beginning of a sector, whereas red signs designate the end of a zone as well as Aboriginal camps. These signs are valid for Sectors A and B of Zone 22 only.

### Travelling through forests and parking

The road to Baie-James from Matagami to Radisson and the Transtaïga Road which links the road to Baie-James to the Caniapiscau reservoir are major roadways that cut through the hunting territories of Sectors A and B of Zone 22.

For their safety, hunters of Sector A are under strict obligation to use the rest areas found along the Transtaïga Road, as well as the parking areas situated between km 290 and km 400.

### **Hydroelectric facilities**

You will be hunting near some of the biggest hydroelectric complexes in the world. For the safety of its workers and clients as well as your own, Hydro-Québec asks that you be very careful.

Firing a weapon within a 2000-metre radius of these installations is extremely dangerous and even prohibited. A stray bullet or a bullet fired inadvertently in the direction of power production or supply facilities needlessly puts the lives of workers in danger. Remember that power lines supply the province's entire population with electricity, including homes but especially emergency rooms, plants, schools, offices and so on. An apparently harmless act could trigger a situation with irreparable consequences.

Access roads to these facilities should never be used to park your vehicle, as they must remain free at all times. Use the parking spaces provided along the road instead.

Hydro-Québec is counting on your cooperation and understanding. Despite appearances, the northern resources of Hydro-Québec are limited. The corporation is unable to accommodate and feed hunters or provide them with fuel for their car or camping gear.

### **Health care**

On the Baie-James territory, medical services offered by a physician and ensured by the Régie de l'assurance maladie du Québec (RAMQ) are provided solely at the Radisson health centre, which also serves the LG-1, LG2 and LG-2A sites.

Moreover, care not insured by the RAMQ is provided and offered free of charge for hunters and other persons spending time on the territory, by the nursing staff of Hydro-Québec on the LG-3, LG4, LA1 and Brisay sites. This service is made possible thanks to funding of the James Bay Health and Social Services Regional Centre (CRSSS) under an agreement with Hydro-Québec.

In addition, if you have to be transferred from the private clinics of Hydro-Québec to a health centre of the public network, be it in Radisson or in a major urban centre, it is important to bear in mind that the **means of transportation** used to reach this centre (ambulance and/or plane and/or helicopter) **are not insured or covered by the RAMQ or offered free of charge. Hence, they are at your expense** or at that of your insurer (for non-residents of Québec, the rates in effect will be applied for the services in a health centre).

It is vital that you obtain private insurance coverage that might eventually serve to cover costs incurred prior to admission to a health care institution. The principle is the same when you use the ambulance services of a city to go to the hospital. For your information, it could cost you more than \$10,000 for an air evacuation to a health centre of the public network.

We wish to emphasize the importance of having private insurance to ensure that your hunting trip remains a pleasant experience.

For additional information, please contact the health centre of Radisson or that of Fermont.

### Safety recommendations and precautions

### Safety recommendations

Winter hunting for caribou is unlike any other big game hunting experience. Thorough planning is important, as this region can occasionally be hostile. Many incidents could easily be avoided through better planning of the expedition. Here are some tips that will allow you to plan a safe trip:

- Always inform somebody of your itinerary (departure time, direction taken, destination, estimated return). Never wander
  off from the camp alone.
- o Plan on returning to the camp at least one hour before sunset.
- o Be sure to bring along food, a first-aid kit, a survival kit, a map and a compass on all your outings.
- Be sure to pack warm clothes no matter how mild the temperature is at departure time as sudden drops in temperature are frequent under these latitudes. In December, January and February, the temperature averages -20° C to -40° C.
- Check your snowmobile carefully and travel in groups of at least two. That way, you will avoid getting caught off-guard in the event of a breakdown. Always bring along snowshoes.
- o Do not stray. If you are lost, erect a shelter, build three fires placed in the form of a triangle and wait for help to come.
- Stay alert to the dangers of severe weather and lake-ice (possible sinking) conditions. Check conditions before leaving.
- Northern Québec is a territory where hunting conditions are unpredictable. Hunters should inquire at one of the offices of the Department's offices when planning their trip.
- o Be sure that your vehicle is in good working order and remember to bring along a full jerry can and two spare tires.
- Don't forget any medication that you must take on a regular basis and be sure to have enough for the duration of your stay.

### Before you leave, be sure to take these precautions

- o The rifle's breech block should be cleaned of all grease, bone dry, to make sure the firing pin does not freeze over.
- Antifreeze should be poured into the gas tanks of the vehicle and snowmobile before leaving and again after each fill up.
   The vehicle should be given a complete tune-up. Inflating the tires of the vehicle and trailer to the manufacturer's maximum specified capacity is recommended.

### In emergency situations

In an emergency, do not hesitate to use the telephone booths located along the road to James Bay and the Transtaïga Road to dial 911. These telephones do not accept money. You must use a calling card or reverse the charges. At any time, you can get in touch with the tourist information bureau of the Municipalité de Baie-James at 819 739-4473 in case of problems that require, for instance, a towing service.

You will also find telephone booths along Road 389 between Baie-Comeau and Manic-5.

As there is no cell phone service available north of Chibougamau and Matagami, it is recommended that you have a satellite phone system for more security. Check with your service provider to see what possibilities are offered.

### Caribou meat

### Handling, conserving and cooking of caribou meat

- Bleeding, eviscerating and cooling play a major role in conserving meat. Once the animal has been killed, it is important
  to cool off the carcass quickly and to ensure that it is well aerated, while taking proper handling precautions, including
  wearing rubber gloves.
- o The bleeding caused by the projectile when the animal is killed is generally sufficient. However, we recommend that you cut the animal's neck as soon as you can approach it to complete the bleeding process.
- Eviscerate the animal as soon as it has died. It is not enough to simply open the abdominal cavity; the guts must be removed. This will speed up cooling.
- Remove dirt with a clean knife or with a cloth. Never wash the flesh under running water, as this could result in the
  contamination of the entire surface. Do not use plastic bags prior to freezing. Use cheese-cloth instead when quartering
  the carcass.
- o Leave the skin on the animal until it is ready for butchering to protect the carcass from dirt and to minimize meat loss.
- o It is recommended that you wear disposable gloves whenever you handle a carcass and that you wash your hands with soap and water afterwards, regardless of whether or not you wore gloves. In addition, the knives and the instruments that came into contact with the animal must be packed separately from the other tools and equipment. Upon returning home, you should wash these same knives and instruments in hot soapy water, then let them stand for 10 minutes in a bleach solution (one part bleach for nine parts water) or put them in the dishwasher.
- o Note that the caribou must remain identifiable (quarters or gutted carcass only) until registration. The caribou must be presented in this condition at the time of registration. Some parts may be removed for study purposes.
- When you take the animal to a butcher for the final cutting, it is recommended that you thaw the animal as little as
  possible to preserve the quality of the venison. Indeed, be sure to avoid freezing and thawing the meat as this may affect
  its taste.

### The caribou and its parasites

Better safe than sorry!

It is normal to find parasites in caribou just as it is in any other wild or domesticated animal. But an infestation of game by parasites does not necessarily mean the animal's flesh is unfit for consumption. A few precautionary measures, including safe handling and cooking meat thoroughly (77 °C), are in order.

The only parasite visible to the naked eye and known to be transmissible to man is the hydatid cyst which is transmitted to humans via canids animals such as dogs, wolves or foxes that have previously contracted the parasite intermediate host. It is therefore recommended to never feed your dog caribou meat or organs.

As the effects of other parasites on human health are still unknown, it is always best to be on the safe side when consuming caribou. To obtain additional information, consult the free information pamphlet entitled "*The main parasites found in caribou in Québec*", available upon request at the offices of the Department.

### **Cadmium contamination**

The variety meat (liver, kidneys) of cervidae have always been considered a delicacy by hunters and Aboriginal people. However, studies have shown that the liver and kidneys of the moose, the white-tailed deer and even the caribou are contaminated with cadmium which is present in vegetation that is exposed to atmospheric pollution and that is an important element in the diet of cervidae.

As a precautionary measure, it is recommended that the public refrain from eating the variety meat of cervidae. This warning takes on even greater importance for persons who are already exposed to cadmium, either because they smoke or because they eat large quantities of variety meat. Also, certain persons more at risk, such as women who are pregnant or nursing, the elderly, children, as well as persons suffering from chronic diseases or nutrition deficiencies, need to be extra cautious.

### **Environment: a question of civic-mindedness**

Do not leave behind unpleasant traces of your stay. Bring back all waste (packaging, jerry cans and other). Dispose of waste in areas provided for this purpose.

Avoid bringing along cumbersome items such as food in cans or glass bottles. Get dried food in lighter, less bulky packaging.

It is recommended that you eviscerate the animal where you killed it or at least ten (10) metres from the road. Leaving the remains of a gutted animal on roads and less than 10 metres from the road is prohibited, as this may lead to serious accidents and give the activity a bad reputation. Moreover, you run the risk of being fined.

### Ministère des Ressources naturelles et de la Faune

### Services à la clientèle (for information about regulations)

Phone: 1 877 346-6763

E-mail: services.clientele@mrnf.gouv.gc.ca

### Service de la réglementation, de la tarification et des permis

Phone: 418 521-3960

S.O.S. Poaching: 1 800 463-2191

### Direction générale du Nord-du-Québec

1121, boulevard Industriel, C.P. 159 Lebel-sur-Quévillon (Québec) JOY 1X0

Phone: 819 755-4838 Fax: 819 755-3541

E-mail: Nord-du-Quebec@mrnf.gouv.qc.ca

### Nord-du-Québec Area

### Local wildlife protection offices

CHIBOUGAMAU

951, boulevard Hamel

Chibougamau (Québec) G8P 2Z3

Phone: 418 748-7744 Fax: 418 748-3491

CHISASIBI

Centre commercial, Center Road, C.P. 839

Chisasibi (Québec) J0M 1E0 Phone: 819 855-2449 Fax: 819 855-2087

LEBEL-SUR-QUÉVILLON

1114A, boulevard Industriel, C.P. 278 Lebel-sur-Quévillon (Québec) JOY 1X0

Phone: 819 755-4603 Fax: 819 755-4550

**MATAGAMI** 

18, rue Nottaway, C.P. 880 Matagami (Québec) J0Y 1A0

Phone: 819 739-2111 Fax: 819 739-3476

**RADISSON** 

2, avenue des Groseilliers, C.P. 778 Radisson (Québec) J0Y 2X0

Phone: 819 638-8305 Fax: 819 638-6074 WEMINDJI

75. Beaver Road

Wemindji (Québec) J0M 1L0

Phone: 819 978-3465

**KUUJJUAQ** 

625, Kaivivik Circle, 2e étage, bureau A

C.P. 59

Kuujjuaq (Québec) J0M 1C0 Phone: 819 964-2791

Fax: 819 964-2502

### **Baie-James, Radisson and Fermont**

### **Baie-James**

### **Tourisme Baie-James (Baie-James Tourism)**

1252, Route 167 Sud, C.P. 134 Chibougamau (Québec) G8P 2K6

Phone: 1 888 748-8140 ou 418 748-8140

Fax: 418 748-8150

E-mail: info@tourismebaiejames.com Web: www.tourismebaiejames.com

### Municipalité de Baie-James

### **Tourist Information Bureau of the Municipalité de Baie-James**

(located 6 kilometres from Matagami on the road to Baie-James)

Phone: 819 739-4473

E-mail: tourisme@baie-james.net

### Tour of La Grande-1 and Robert-Bourassa power stations

From September to June, tours are offered according to availabilities Reservation required

Phone: 1 800 291-8486

### Sûreté du Québec - Matagami

Phone: 819 739-2205

### Ambulance service, km 381, road to Baie-James

Phone: 819 638-7948 Phone: 819 638-8502

A 911 emergency line is now available.

### Road to Baie-James, rest stop 381

Ministère des Ressources naturelles et de la Faune

Société de développement de la Baie-James et autres partenaires

Kilometre 381 on the Road to Baie-James

Reception, information and hunter registration station

Big game registration station

DEPARTMENT Phone: 819 638-3072 SERVICE BUILDING Phone: 819 638-8502

REGISTRATION CENTER
Telephone et Fax: 819 638-3072

### Radisson

### Baie-James regional health and social services centre

Health Centre of Radisson Phone: 819 638-8991 Medical emergency Phone: 819 638-9147

### **Tourist Information Office of Radisson**

(information on tourist attractions and services offered)

Phone: 819 638-8687

(End of June to the beginning of September)

1 800 291-8486 (the rest of the year) E-mail: radisson@radisson.org

Sûreté du Québec – Radisson

Phone: 819 638-8788

A 911 emergency line is now available.

### **Fermont**

Sûreté du Québec Phone: 418 287-3555

Fermont local development centre

Phone: 418 287-3506

Association touristique de Fermont Phone: 418 287-3506 ou 287-5822 Sans frais : 1 888 211-2222

Health centre

Phone: 418 287-5461

### **Outfitters**

### Sector B of Zone 22

The following outfitters are the only ones authorized to offer winter hunting of caribou in Sector B of Zone 22 for the 2010-2011 Season.

MIRAGE OUTFITTER (Ms Lise Aubin) Phone: 1 866 339-6202 or 819 339-3150

Fax: 819 339-3151

E-mail: info@pourvoiriemirage.com Internet: www.pourvoiriemirage.com

NOUCHIMI TOURISM INC. (Mr. Eddie Pash) Phone: 1 800 771-2733 ou 819 854-5092 Fax: 450 229-2064 ou 819 854-5273

E-mail: info@nouchimi.ca Internet: www.nouchimi.ca

NADOCKMI (Mr. George Lameboy)

Phone: 819 855-3000 Fax: 819 855-3289

POURVOIRIE DONAT ASSELIN (Mr. Donat Asselin)

Phone: 418 661-0580 Fax: 418 664-1881

POURVOIRIE RADISSON LG2 (Mr. Alain Jean)

Phone: 1 877 638-5400 Fax: 819 638-7487

E-mail: caribouxkid@pourvoirie-radisson-lg2.com

Internet: www.pourvoirie-radisson-lg2.com

POURVOIRIE MANICOUAGAN INC. (Mr. Jean Tremblay)

Phone: 418 548-9511 Fax: 418 548-2037

E-mail: info@labrador-airsafari.com Internet: www.labrador-airsafari.com MUSK-OX ADVENTURES (Mr. Sam Cox)

Phone: 819 855-2171 Fax: 819 855-3304

JIMMIE NEACAPPO (Mr. Jimmie Neacappo)

Phone: 819 855-2440 Fax: 819 855-2677 KISKIMAASTAKIN CAMPS INC. (Mr. Robert Kanatewat)

Phone: 1 888 449-2880 or 819 853-5114 Fax: 514 354-5577 819 or 853-5115 E-mail: info@kiskimaastakin.com Internet: www.kiskimaastakin.com

CANIAPISCAU OUTFITTER INC. (Mr. Michel Threlfall)

Phone: 1 800 267-9797 or 514 254-6345

Fax: 514 254-6159

E-mail: explo@explosylva.com Internet: www.explo-sylva.com

### **Outfitters (Zone 23 South)**

The following outfitters are the only ones authorized to offer winter hunting of caribou in ZONE 23 SOUTH for the 2010-2011 Season.

CLUB CHAMBEAUX INC. (Mr. Jean Tremblay) Phone: 418 548-1111 or 1 877 655-3435

Fax: 418 548-2037

E-mail: chambeaux@qc.aira.com Internet: www.clubchambeaux.com

CLUB DE PÊCHE DU LAC LA JUSTONE INC. - LES GÉRANCES DE LA HORDE SAUVAGE INC. - LES CAMPS

NORDIQUES INC. (Mr. François Jinchereau) Phone: 418 287-3142 or 418 287-3300

Fax: 418 287-5668

E-mail: lacjustone@tlb.sympatico.ca

LA POURVOIRIE DU LAC KERBODOT INC. (Mr. Éric Bergeron)

Phone: 418 287-5052

E-mail: ericbergeron@tlb.sympatico.ca

POURVOIRIE MANICOUAGAN INC. (Mr. Jean Tremblay)

Phone: 418 548-9511 Fax: 418 548-2037

E-mail: info@labrador-airsafari.com Internet: www.labrador-airsafari.com

LA POURVOIRIE DU LAC TERNAY INC. (Mr. Joseph Stefanski)

Phone: 1 800 662-6404 Fax: 802 525-6603

E-mail: joe@higharcticadv.com Internet: www.higharcticadv.com

9020-9891 QUÉBEC INC. (Mr. Gard Twitchell)

Phone: 207 225-2103 Fax: 207 225-2103

E-mail: loggin@megalink.ne

### Zones maps

In Québec, winter caribou hunting is practiced in the Nord-du-Québec region, i.e. in James Bay and in Nunavik, and in a portion of the Côte-Nord region, i.e. around Schefferville and Fermont.

### Zone 22 (sectors A and B)

Zone 22 encompasses **two winter sectors** for caribou hunting, namely **Sector A and Sector B**. In this zone, caribou hunting is not allowed south of these two sectors.

### Sector A

To have access to Sector A, you need to participate in a random draw, which is organized by the Société des établissements de plein air du Québec (Sépaq).

Draws are reserved for Québec residents only. Winners receive two licences, one in their name and the other for a partner (quest) who must also be a Québec resident.

The partner can be changed prior to the opening of the hunting season on November 15<sup>th</sup>. This possibility does not apply to the group's leader. For more information, contact the Service de la réglementation, de la tarification et des permis of the Ministère des Ressources naturelles et de la Faune du Québec at 418 521-3960.

NEW: The main holder, the group leader, must be present in Zone 22A in order for the individual accompanying him to be able to hunt caribou there.

### Sector B

Residents and non-residents of Québec must use the services of an outfitter to hunt caribou in this sector. The extent of the territories of outfitting establishments may vary. Hunters should ask their outfitter about the limits of these territories. The season runs from **November 15<sup>th</sup>** to **February 15<sup>th</sup>**. The sale of hunting licences by an outfitter does not constitute an outfitting service.

### **Bag Limit**

For residents, hunting in both sectors during the same season is permitted as long as they already hold the licence specific to each sector. The bag limit is **two caribou per sector per hunter**. Nevertheless, to obtain the licence to hunt in Sector B, it is necessary to call on an outfitter authorized to offer services in this zone.

### **Zone 23 (South and North)**

Zone 23 is divided into two parts for winter sport caribou hunting, namely a part known as **23 South** and another part known as **23 North**.

### Zone 23 South

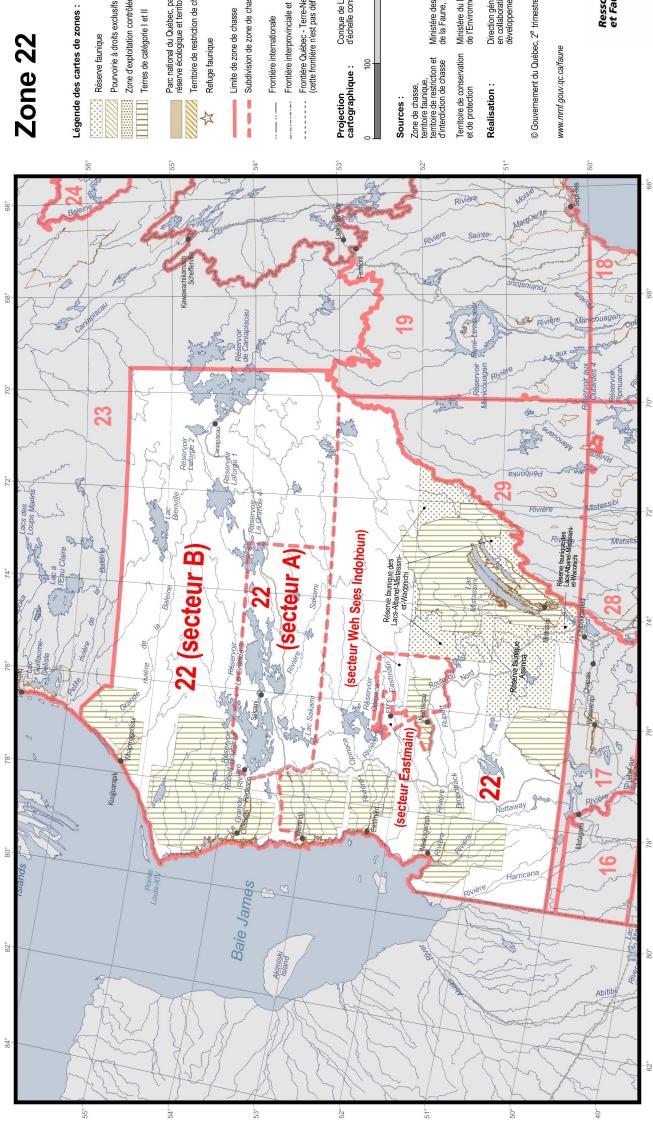
In Zone 23 South, operated exclusively for residents of Québec, winter sport caribou hunting is permitted from November 15<sup>th</sup> to March 31<sup>st</sup>. The services of an outfitter are required to hunt in this part of the zone, except for Schefferville residents hunting in the west sector of the northeastern area of Québec. However, the sale of hunting licences by an outfitter does not constitute an outfitting service. In Zone 23 South outfitters are responsible for registering the caribou bagged by their clients.

### Zone 23 North

Zone 23 North is open to all hunters, whether or not they are Québec residents. It includes Kuujjuaq and all Aboriginal communities of Northern Québec as well as the region of the municipalities of Schefferville, Matimekosh and Kawawachikamach which are located south of the 55<sup>th</sup> parallel. Winter sport caribou hunting begins on February 15<sup>th</sup> and ends on April 15<sup>th</sup>. The services of an outfitter are required for residents and non-residents, except for Schefferville residents hunting in the west sector of the northeastern area of Québec. However, the sale of hunting licences by an outfitter does not constitute an outfitting service. In Zone 23 North outfitters are responsible for registering the caribou bagged by their clients.

### **Bag Limit**

For winter hunting in Zone 23 (northern and southern parts), the bag limit is a total of **two caribou per hunter**.



# Zone 22

Pourvoirie à droits exclusifs

Zone d'exploitation contrôlée (ZEC) Terres de catégorie I et II Parc national du Québec, parc national du Canada, réserve écologique et territoire d'interdiction de chasse

Territoire de restriction de chasse

Refuge faunique

Limite de zone de chasse

Subdivision de zone de chasse

Frontière internationale

Frontière interprovinciale et interétatique

Frontière Québec - Terre-Neuve-et-Labrador (cette frontière n'est pas définitive)

Conique de Lambert avec deux parallèles d'échelle conservée (46 ° et 60 °) Projection cartographique :

# Sources:

Zone de chasse, territoire faunique, territoire de restriction et d'interdiction de chasse

Ministère des Ressources naturelles et de la Faune, 2005

Territoire de conservation Ministère du Développement durable, et de protection de l'Environnement et des Parcs, 2005

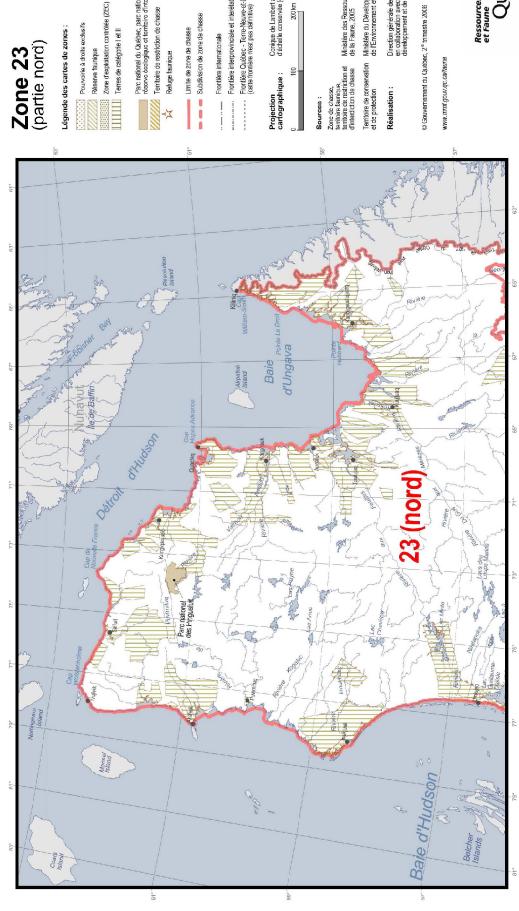
Réalisation :

Direction générale de l'information géographique en collaboration avec la Direction générale du développement et de l'aménagement de la faune

© Gouvernement du Québec, 2<sup>e</sup> trimestre 2006

www.mmf.gouv.qc.ca/faune

Québec \*\* Ressources naturelles et Faune



# Zone 23 (partie nord)

Pouvoirie à droits exclusifs

Réserve faunique

Pare national du Québec, pare national du Canada, réserve écologique et territoire d'interdiction de chasse Territoire de restriction de chasse

Refuge faunique

Limite de zone de chasse

Frontière interprovinciale et interétatique Frontière internationale

Frontière Québec - Terre-Neuve-et-Labrador (cette frontière n'est pas définitive)

Conique de Lambert avec deux parallèles d'échelle conservée (46 ° et 60 °)

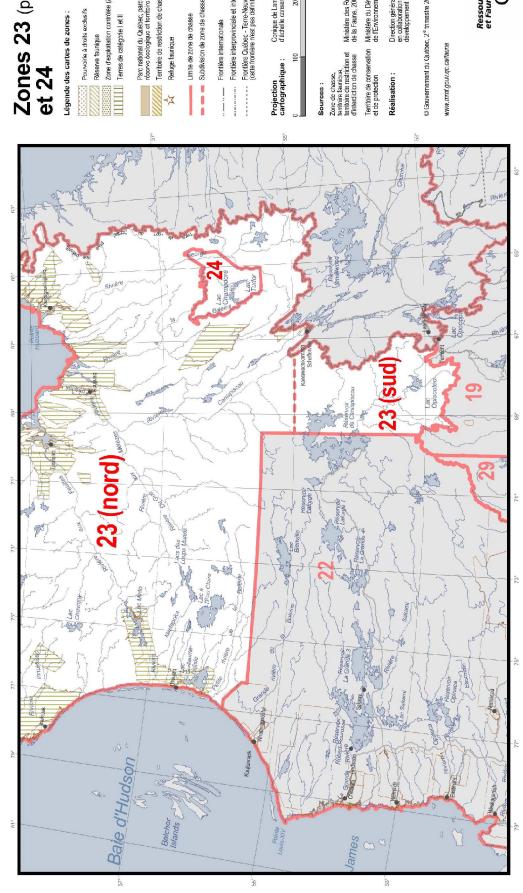
Zone de chasse, thindrie fauntique termione de restriction et d'interdiction de chasse de la Faune, 2005

Territoire de conservation Ministère du Développement durable, et de protection de l'Environnement et des Parcs, 2005

Direction générale de l'information géographique en collaboration avec la Direction générale du développement et de l'aménagement de la faune

© Gouvernement du Québec, 2<sup>e</sup> trimestre 2006





# Zones 23 (partie sud)

Légende des cartes de zones :

Réserve faunique

Zone d'exploitation contrôlée (ZEC)

Pare national du Québec, pare national du Canada, réserve écologique et territoire d'interdiction de chasse

Territoire de restriction de chasse Refuge faunique

Limite de zone de chasse

Frontière internationale

Frontière interprovinciale et interétatique

Frontière Québec - Terre-Neuve-et-Labrador (cette frontière n'est pas définitive)

Conique de Lambert avec deux parallèles d'échelle conservée (46 ° et 60 °)

Zone de chasse, thindrie fauntique termione de restriction et d'interdiction de chasse de la Faune, 2005

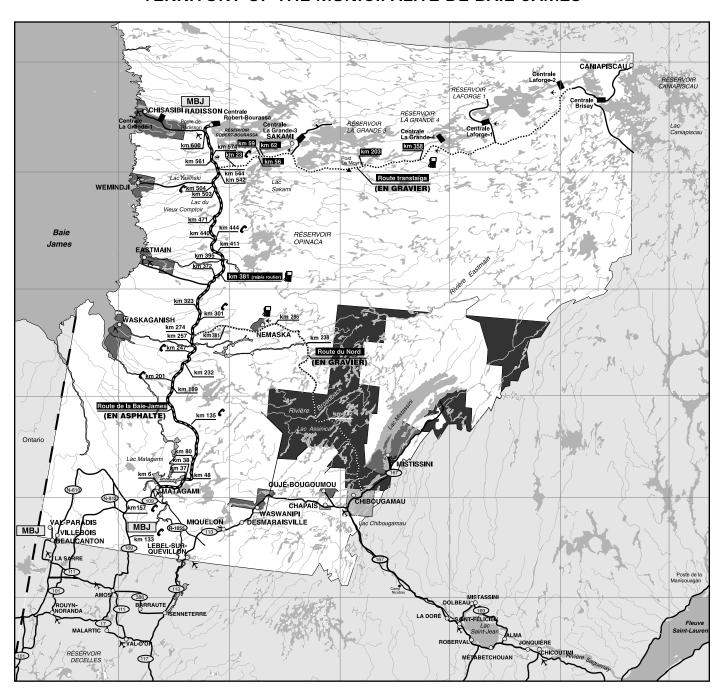
Territoire de conservation Ministère du Développement durable, et de protection de l'Environnement et des Parcs, 2005

Direction générale de l'information géographique en collaboration avec la Direction générale du développement et de l'aménagement de la faune

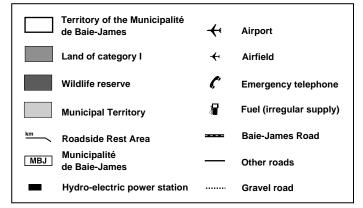
© Gouvernement du Québec, 2° trimestre 2006

Ressources naturelles et Faune Québec 🗃 🗗

# TERRITORY OF THE MUNICIPALITÉ DE BAIE-JAMES



Source: Municipalité de Baie-James



# **REMINDER SHEET**

We wish to thank the magazine Sentier Chasse-Pêche for providing us with the following list.

Vehicle	☐ Tape	Articles of Clothing
☐ Jerry can	☐ Sleeping bag and pillow	☐ Wool socks
☐ Booster cables	☐ Garbage bags	☐ Boots
☐ VHF radio system	☐ Saw	☐ Belt
☐ Tire repair kit	Heater fuel and support	☐ Warm sweaters
☐ Brake and motor oil	☐ Folding table	☐ Socks
☐ Power steering oil	☐ Tent and tarp	☐ Shirts
☐ Transmission oil	☐ Satellite telephone,	☐ Safety vest
☐ Gas line antifreeze	with a spare battery	☐ Gloves and mittens
☐ Flares	☐ Thermos	☐ Ski-doo suit
☐ Spare tires	<ul><li>Dishes and utensils</li></ul>	☐ Jeans
☐ Air pump or compressor		☐ Pants
☐ Chains		☐ Sandals or slippers
☐ Hairdryer with 12 volt adapter	Tools	☐ Shoes
☐ Winch	☐ Steel wire	☐ Underwear
☐ Tarps	□ Tool box	☐ T-shirts
☐ Candles and matches	<ul><li>Epoxy glue</li></ul>	☐ Tuque
	□ Ax	☐ Vest
	<ul><li>Hammer and nails</li></ul>	
Snowmobile	☐ Shovel	
☐ Spark plugs	<ul><li>Pipe tape</li></ul>	Photo Equipment
☐ Drive belts	☐ Chainsaw	☐ Camera and bag
☐ Gas line antifreeze	Bow saw and meat saw	☐ Spare batteries
☐ 2-stroke oil	Hand winch	☐ Spare film
□ Towing cable	Mechanical winch	·
☐ Flares	Welding torch	
☐ Cover	<ul><li>Rubber gloves</li></ul>	Personal Effects
☐ Adjustable air vents		☐ Money
☐ Helmets and ski masks		Tooth brush and paste
	Hunting Gear	□ Toiletries
	□ Compass	☐ Sunglasses
Camping Accessories	<ul><li>Rifle and cartridges</li></ul>	<ul><li>Books or magazines</li></ul>
□ Waterproof matches	Topographic map	☐ Medication
☐ Heater	<ul><li>Cartridge belt</li></ul>	☐ Penlight
☐ Heater ☐ Fuel	<ul><li>Portaging belt</li></ul>	
	<ul><li>Portaging belt</li><li>Isolating cushion</li></ul>	Penlight
☐ Fuel	<ul><li>□ Portaging belt</li><li>□ Isolating cushion</li><li>□ Knifes</li></ul>	<ul><li>Penlight</li><li>Pencil and paper</li></ul>
<ul><li>☐ Fuel</li><li>☐ Rope and thread</li></ul>	<ul><li>Portaging belt</li><li>Isolating cushion</li><li>Knifes</li><li>Multi-purpose knife</li></ul>	<ul><li>□ Penlight</li><li>□ Pencil and paper</li><li>□ Facial tissue</li></ul>
<ul><li>☐ Fuel</li><li>☐ Rope and thread</li><li>☐ Chemical extinguisher</li></ul>	<ul> <li>□ Portaging belt</li> <li>□ Isolating cushion</li> <li>□ Knifes</li> <li>□ Multi-purpose knife</li> <li>□ Cleaning kit</li> </ul>	<ul><li>□ Penlight</li><li>□ Pencil and paper</li><li>□ Facial tissue</li><li>□ Licenses</li></ul>
<ul><li>☐ Fuel</li><li>☐ Rope and thread</li><li>☐ Chemical extinguisher</li><li>☐ First-aid kit</li></ul>	<ul> <li>□ Portaging belt</li> <li>□ Isolating cushion</li> <li>□ Knifes</li> <li>□ Multi-purpose knife</li> <li>□ Cleaning kit</li> <li>□ Rigid and soft cases</li> </ul>	<ul><li>□ Penlight</li><li>□ Pencil and paper</li><li>□ Facial tissue</li><li>□ Licenses</li><li>(driver + hunting + fishing)</li></ul>
<ul> <li>□ Fuel</li> <li>□ Rope and thread</li> <li>□ Chemical extinguisher</li> <li>□ First-aid kit</li> <li>□ Cooler and dry ice</li> </ul>	<ul> <li>□ Portaging belt</li> <li>□ Isolating cushion</li> <li>□ Knifes</li> <li>□ Multi-purpose knife</li> <li>□ Cleaning kit</li> <li>□ Rigid and soft cases</li> <li>□ GPS and battery</li> </ul>	<ul> <li>□ Penlight</li> <li>□ Pencil and paper</li> <li>□ Facial tissue</li> <li>□ Licenses</li> <li>(driver + hunting + fishing)</li> <li>□ Hunter's certificate</li> </ul>
<ul> <li>□ Fuel</li> <li>□ Rope and thread</li> <li>□ Chemical extinguisher</li> <li>□ First-aid kit</li> <li>□ Cooler and dry ice</li> <li>□ Ax</li> </ul>	<ul> <li>□ Portaging belt</li> <li>□ Isolating cushion</li> <li>□ Knifes</li> <li>□ Multi-purpose knife</li> <li>□ Cleaning kit</li> <li>□ Rigid and soft cases</li> <li>□ GPS and battery</li> <li>□ Small ax</li> </ul>	<ul> <li>□ Penlight</li> <li>□ Pencil and paper</li> <li>□ Facial tissue</li> <li>□ Licenses         (driver + hunting + fishing)</li> <li>□ Hunter's certificate</li> <li>□ Registration (vehicle + snowmobile)</li> </ul>
☐ Fuel ☐ Rope and thread ☐ Chemical extinguisher ☐ First-aid kit ☐ Cooler and dry ice ☐ Ax ☐ Backpack ☐ Flashlight and lantern ☐ Camp cot	<ul> <li>□ Portaging belt</li> <li>□ Isolating cushion</li> <li>□ Knifes</li> <li>□ Multi-purpose knife</li> <li>□ Cleaning kit</li> <li>□ Rigid and soft cases</li> <li>□ GPS and battery</li> <li>□ Small ax</li> <li>□ Binoculars</li> </ul>	<ul> <li>□ Penlight</li> <li>□ Pencil and paper</li> <li>□ Facial tissue</li> <li>□ Licenses         (driver + hunting + fishing)</li> <li>□ Hunter's certificate</li> <li>□ Registration (vehicle + snowmobile)</li> <li>□ Razor</li> </ul>
☐ Fuel ☐ Rope and thread ☐ Chemical extinguisher ☐ First-aid kit ☐ Cooler and dry ice ☐ Ax ☐ Backpack ☐ Flashlight and lantern	<ul> <li>□ Portaging belt</li> <li>□ Isolating cushion</li> <li>□ Knifes</li> <li>□ Multi-purpose knife</li> <li>□ Cleaning kit</li> <li>□ Rigid and soft cases</li> <li>□ GPS and battery</li> <li>□ Small ax</li> <li>□ Binoculars</li> <li>□ Small backpack</li> </ul>	<ul> <li>□ Penlight</li> <li>□ Pencil and paper</li> <li>□ Facial tissue</li> <li>□ Licenses</li> <li>(driver + hunting + fishing)</li> <li>□ Hunter's certificate</li> <li>□ Registration (vehicle + snowmobile)</li> <li>□ Razor</li> <li>□ Alarm clock</li> </ul>
☐ Fuel ☐ Rope and thread ☐ Chemical extinguisher ☐ First-aid kit ☐ Cooler and dry ice ☐ Ax ☐ Backpack ☐ Flashlight and lantern ☐ Camp cot	<ul> <li>□ Portaging belt</li> <li>□ Isolating cushion</li> <li>□ Knifes</li> <li>□ Multi-purpose knife</li> <li>□ Cleaning kit</li> <li>□ Rigid and soft cases</li> <li>□ GPS and battery</li> <li>□ Small ax</li> <li>□ Binoculars</li> <li>□ Small backpack</li> <li>□ Honing stone</li> </ul>	<ul> <li>□ Penlight</li> <li>□ Pencil and paper</li> <li>□ Facial tissue</li> <li>□ Licenses</li> <li>(driver + hunting + fishing)</li> <li>□ Hunter's certificate</li> <li>□ Registration (vehicle + snowmobile)</li> <li>□ Razor</li> <li>□ Alarm clock</li> </ul>
☐ Fuel ☐ Rope and thread ☐ Chemical extinguisher ☐ First-aid kit ☐ Cooler and dry ice ☐ Ax ☐ Backpack ☐ Flashlight and lantern ☐ Camp cot ☐ Spare batteries	<ul> <li>□ Portaging belt</li> <li>□ Isolating cushion</li> <li>□ Knifes</li> <li>□ Multi-purpose knife</li> <li>□ Cleaning kit</li> <li>□ Rigid and soft cases</li> <li>□ GPS and battery</li> <li>□ Small ax</li> <li>□ Binoculars</li> <li>□ Small backpack</li> </ul>	<ul> <li>□ Penlight</li> <li>□ Pencil and paper</li> <li>□ Facial tissue</li> <li>□ Licenses</li> <li>(driver + hunting + fishing)</li> <li>□ Hunter's certificate</li> <li>□ Registration (vehicle + snowmobile)</li> <li>□ Razor</li> <li>□ Alarm clock</li> </ul>